

# The Maryland-National Capital Park and Planning Commission DEPARTMENT OF PARKS AND RECREATION FY24 PROPOSED CAPITAL IMPROVEMENT PROGRAM BUDGET OVERVIEW



Peter A. Shapiro, Planning Board Chair Bill Tyler, Director, M-NCPPC, Department of Parks and Recreation May 02, 2023



## OUR TEAM



#### Peter A. Shapiro

CHAIRMAN, M-NCPPC



#### **Bill Tyler**

**DIRECTOR, PARKS & RECREATION** 



#### **Wanda Ramos**

**DEPUTY DIRECTOR, AREA OPERATIONS** 



#### **Steve Carter**

**DEPUTY DIRECTOR, FACILITY OPERATIONS** 



#### Alvin McNeal

**DEPUTY DIRECTOR, ADMINISTRATION & DEVELOPMENT** 



#### **Brenda McCane**

**ACTING OPERATING BUDGET MANAGER** 



#### **Bridget Stesney**

**DIVISION CHIEF, PARK PLANNING AND DEVELOPMENT** 

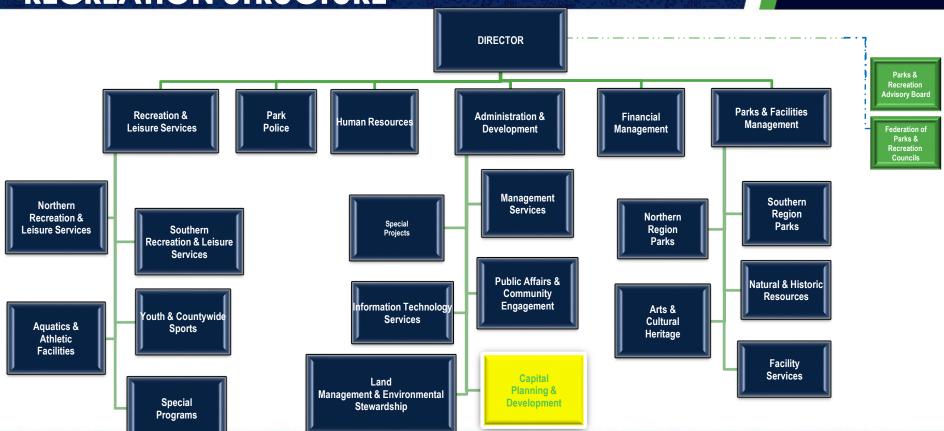


#### Claire Worshtil

CAPITAL IMPROVEMENTS PROGRAM BUDGET MANAGER

## M-NCPPC, DEPARTMENT OF PARKS AND RECREATION STRUCTURE







## **AGENDA**



- Review CIP Goals and Objectives
- Review Proposed FY24-29 CIP
- Review Amended FY24-29 CIP
- Binder Overview Tabs 1 9
- Questions and Discussion





## CIP PRIORITIES



#### Stewardship of Existing Assets

- Maintain and enhance existing infrastructure
- Increased focus on playgrounds, athletic fields, and paved and natural surface trails

## Implementation of Current Projects

 Fully fund projects in the pipeline affected by market conditions

## Growth to Meet Community Needs

- Implementation of Formula 2040 and Regional Park Master Development Plans to meet the needs of a growing and changing population
- Focus on creating high-quality athletic facilities





### PLAYGROUNDS, ATHLETIC FIELDS, TRAILS







### **Playgrounds**

- Full playground replacements align with equity-based plan
- Kid-designed playgrounds with KABOOM!
- Establish maintenance standards
- Replace Engineered Wood Fiber (EWF) and Pour-In-Place (PIP) surfacing

#### **Athletic Fields**

- Turf field replacements
- Level of Service upgrades like shade, seating, comfort stations
- Infield renovations
- Establish maintenance standards
- Consistent lifecycle replacements

#### **Trails**

- Expanding the system (paved and natural surface)
- Repairing bridges and boardwalks
- Wayfinding Signage
- Improving accessibility
- Upgrading existing trails

## PROPOSED FY24-29 CIP



- Capital Budget FY24
  - Proposed for funding
- Capital Plan FY 25-29
  - Planning subject to change

#### **CIP Funding Sources:**

- PayGo (Tax Revenue)
- Commission General Obligation Bonds
- Program Open Space (POS)
- Developer Contributions
- Closing old capital projects and encumbrances
- Other: State, Local, Federal Grants



### FY24 - FY 29 CAPITAL IMPROVEMENT PROGRAM




PROPOSED January

AMENDED April

| Summary of Proposed FY24-29 CIP By Funding Source |             |                |                   |
|---|-------------|----------------|-------------------|
|   | FY24 Budget | FY25-FY29      |                   |
|   | Year        | Planned CIP    | <b>6YR Totals</b> |
| <b>Commission General</b>                         |             |                |                   |
| Obligation Bonds_\$                               | 79,836,000  | \$ 119,300,000 | \$ 199,136,000    |
| PAYGO_  | 25,780,000  | 120,950,000    | 146,730,000       |
| State Grants_                                     | 2,000,000   | -              | 2,000,000         |
| Program Open Space_                               | 6,000,000   | -              | 6,000,000         |
| Developer Contributions_                          | -           | _              | _                 |
| TOTALS \$   | 113 616 000 | \$ 240 250 000 | \$ 353,866,000    |

#### **Summary of Proposed Amended FY24-29 CIP By Funding Source**

|                                | FY24 Budget           | FY25-FY29      |                |
|--------------------------------|-----------------------|----------------|----------------|
| _                              | Year                  | Planned CIP    | 6YR Totals     |
| <b>Commission General</b>      |                       |                |                |
| <b>Obligation Bonds</b>        | \$ 80,636,000         | \$ 119,600,000 | \$ 200,236,000 |
| Pay as You Go (PAYGO)          | 25,780,000            | 120,950,000    | 146,730,000    |
| Grants                         | 6,100,000             | 1,500,000      | 7,600,000      |
| Program Open Space_            | 11,304,000            | -              | 11,304,000     |
| <b>Developer Contributions</b> | -                     | -              | -              |
| TOTALS                         | <b>\$ 123,820,000</b> | \$ 242,050,000 | \$ 365,870,000 |



## AMENDED FY24-29 CIP



|                                     |             |                        | pgparks.com |
|-------------------------------------|-------------|------------------------|-------------|
| Project                             | Amount      | Fiscal Year            |             |
| Gunpowder Golf Course               | \$300,000   | FY24 - PAYGO           |             |
| Gunpowder Golf Course               | \$300,000   | Plan Year FY25 - PAYGO |             |
| Gunpowder Golf Course               | \$100,000   | FY24 – Capital Grant   |             |
| North College Park Community Center | \$1,500,000 | FY24 - Capital Grant   |             |

\$1,000,000

\$1,500,000

\$1,500,000

\$152,000

\$152,000

\$500.000

\$500,000

\$500,000

\$3,600,000

\$1,400,000

Cross Creek

Riverdale Park

Riverdale Park

Park Berkshire Park

Westphalia Central Park

Regional Stream Valley Park Acquisition

Sports and Learning Complex Indoor Track

Service Area 7 Aquatics Complex Feasibility Study

Service Area 6 Multigenerational Center Feasibility Study

Countywide Local Park Acquisition

FY24 – Capital Grant

FY24 – Capital Grant

FY24 - Bond

FY24 - Bond

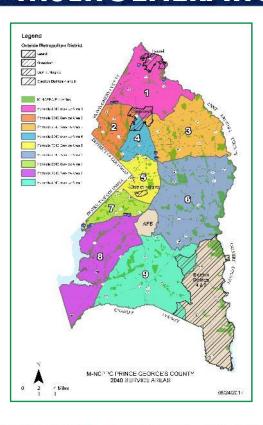
FY24 - Bond

FY25 - Capital Grant Pre-Approved

FY24 - Additional POS Allocation

## IMPLEMENTING THE COUNTYWIDE MULTIGENERATIONAL CENTER APPROACH





#### **Why Multigenerational Centers?**

Multigenerational Centers were established in *Formula 2040* – the County's adopted functional master plan for development of parks and recreation facilities.

- Provide what the community wants varied and dynamic programming experiences for the entire family
- Alleviate demand for activity space at smaller community centers
- Follow national and regional trends in providing recreation programs and facilities
- Consolidate resources (capital and operating) for enhanced community recreational experiences
- Provide efficient and effective ways to achieve level of service goals alongside investments in aging community centers

## PRIORITIZATION CRITERIA



**Priority 1: Level of Service** 

• Service Area 8 – Southern Regional Tech Rec

• Service Area 9 – Southern Area Aquatics & Rec



Completed

Priority 2: Existing Facility Condition and Function

• Service Area 2 – Prince George's Plaza



Present

Priority 3: Logistics and Continuity of Service

Service Area 3 – Glenn Dale

Service Area 4 – Glenridge



**Future** 

**Priority 4: Future Growth** 

Service Area 6 – Feasibility

Service Area 1 – Fairland

• Service Area 7 – Feasibility

**Priority 5: Maintain Assets** 

Service Area 5 – SPLEX

## **FY24 INVESTMENT**

























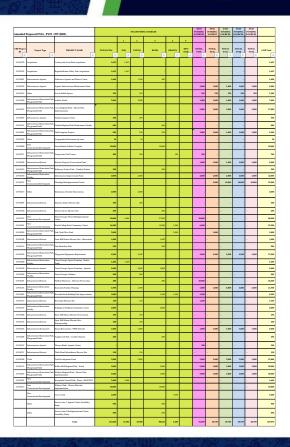
#### Improving the Past, Funding the Present, Growing for the Future

| Acquisition               | \$7.5N           |
|---------------------------|------------------|
| Aquatics                  | 10.9N            |
| Athletic Fields           | \$3.0N           |
| Community Centers         | \$23 <b>.</b> 0N |
| Historic Properties       | \$14.2N          |
| Multigenerational Centers | \$32 <b>.</b> 7N |
| New Parks                 | \$11.6N          |
| Park Improvements         | \$14.0N          |
| Playgrounds               | \$4 <b>.</b> 5N  |
| Regional Parks            | \$21.0N          |
| Support Facilities        | \$4.6N           |
| Trails                    | \$2 <b>.</b> 0N  |

#### VIRTUAL BINDER - AMENDED PROPOSED FY24-29 CIP



- TAB 1 Transmittal Letter to Council Chair
- TAB 2 Proposed FY24– FY29 CIP
- TAB 3 Maps: CIP Park Inventory and CIP Projects by Geographic Location (Completed, Work Program, Proposed)
- TAB 4 Budget Transfers to the Prior Approved CIP
- TAB 5 Budget Adjustments to the Prior Approved CIP
- TAB 6 Adjustments to the Proposed CIP
- TAB 7 AMENDED Proposed FY24 FY29 CIP
- TAB 8 Project Description Forms
- TAB 9 County Council Public Hearing Summary (April 19, 2023)



|                                      | Aquatics    |                                       |
|--------------------------------------|-------------|---------------------------------------|
| Allentown Aquatic and Fitness Center | \$1,600,000 | Funding to complete facility upgrades |
| Fairland Aquatic Center              | \$300,000   | Funding to complete facility upgrades |
| SPLEX                                | \$8,976,859 | Funding to complete facility upgrades |

| Land Acquisition                  |             |                      |
|-----------------------------------|-------------|----------------------|
| Beltsville Area Sports Park       | \$3,181,000 | Acquisition Funding  |
| Countywide Local Park Acquisition | \$1,652,000 | Annual state funding |
| Cross Creek                       | \$1,000,000 | State Grant          |
| Regional/Stream Valley Park       |             |                      |
| Acquisition                       | \$1,652,000 | Annual state funding |

| Support Facilities                |             |                                  |
|-----------------------------------|-------------|----------------------------------|
| Fairland Maintenance Facility     | \$686,000   | Grinder Pump                     |
| Maintenance Facility Planning and |             |                                  |
| Renovations                       | \$4,000,000 | Maintenance Facility Renovations |

| Infrastructure Improvements            |             |   |
|--|-------------|---|
| Beltsville West Park                   | \$500,000   | Park improvements                       |
| Bladensburg Waterfront Park            | \$1,210,000 | Playground replacement and bulkhead     |
| Gunpowder Golf Course                  | \$500,000   | Facility upgrades                       |
| Hillcrest Heights Community Center     | \$300,000   | Playground replacement                  |
| Holloway Estates Park Comfort Stations | \$200,000   | Restroom facilities                     |
| Lane Manor Park                        | \$1,000,000 | Inclusive playground                    |
| Largo Kettering Perrywood CC           | \$500,000   | State Grant                             |
| Tanglewood Park Comfort Stations       | \$200,000   | Restroom facilities                     |
| Marlow Heights Community Center        | \$1,500,000 | Facility replacement                    |
| Northern Gateway Park Improvements     | \$1,020,308 | Park improvements                       |
| Oak Creek West Park                    | \$2,000,000 | Park improvements                       |
| Park Berkshire Park                    | \$1,250,000 | Park improvements                       |
| Prince George's Stadium                | \$750,000   | Facility upgrades                       |
| Riverdale Park Improvements            | \$4,950,000 | Park improvements                       |
| Rollingcrest Chillum                   | \$4,000,000 | Facility replacement                    |
| Rose Valley Park                       | \$350,000   | Park improvements                       |
| Summerfield Park                       | \$700,000   | Park improvements                       |
| Watkins Regional Park                  | \$1,000,000 | Infrastructure and playground surfacing |

| New Facilities                          |              |  |  |  |
|---|--------------|--|--|--|
| Central Area Dog Park                   | \$750,000    | New dog park                             |  |  |
| Green Branch Athletic Complex           | \$10,000,000 | New athletic complex                     |  |  |
| Hill Road Park                          | \$500,000    | State Grant                              |  |  |
| North College Park Community Center     | \$17,500,000 | New Community Center                     |  |  |
| Prince George's Plaza Multigen          | \$30,000,000 | New Multigenerational Center             |  |  |
| SAARC Outdoor Fields                    | \$1,750,000  | New fields and associated infrastructure |  |  |
| Sandy Hill Park                         | \$850,000    | New Park                                 |  |  |
| Service Area 6 Multigenerational Center | \$500,000    | Feasibility Study                        |  |  |
| Service Area 7 Aquatic Center           | \$500,000    | Feasibility Study                        |  |  |
| Walker Mill Regional Park               | \$3,000,000  | New facilities                           |  |  |
| Westphalia Central Park                 | \$4,425,757  | New Regional Park                        |  |  |
| Wilmer's Park                           | \$13,181,000 | New Park                                 |  |  |

| Historic Properties      |             |                     |
|--------------------------|-------------|---------------------|
| Billingsley              | \$1,072,593 | Facility renovation |
| Chelsea Historic Site    | \$175,000   | Facility renovation |
| Concord Historic Site    | \$6,515,000 | Facility renovation |
| Marietta Manor           | \$300,000   | Facility renovation |
| Mount Calvert            | \$280,476   | Facility renovation |
| Newton White             | \$635,287   | Facility renovation |
| Oxon Hill Manor          | \$4,302,409 | Facility renovation |
| Publick Playhouse        | \$400,000   | Facility renovation |
| Riversdale Historic Site | \$150,000   | Facility renovation |
| Snow Hill Manor          | \$250,000   | Facility renovation |
| Thrift Road School House | \$150,000   | Facility renovation |

| Funding Pools                    |             |  |
|----------------------------------|-------------|--|
| Art in Public Spaces             | \$250,000   |  |
| NEW Athletic Fields              | \$2,000,000 |  |
| Field Irrigation                 | \$1,000,000 |  |
| Geographic Information Systems   | \$30,000    |  |
| Infrastructure Improvement Fund  | \$4,000,000 |  |
| Playground Equipment Replacement | \$4,500,000 |  |
| Recreation Facility Planning     | \$1,500,000 |  |
| Stream Restoration/SWM Retrofit  | \$1,000,000 |  |
| Trail Development Fund           | \$2,000,000 |  |