

Office of the State's Attorney
FY 2022 Committee of the Whole (COW) Budget Meeting
April 16, 2021

PGPD Daily Crime Report as of December 31, 2020

Prince George's County												
Countywide	Wednesday 12/30/2020	Tuesday 12/29/2020	Monday 12/28/2020	Sunday 12/27/2020	Saturday 12/26/2020	Friday 12/25/2020	Thursday 12/24/2020	Jan-Dec 2019 TOTALS	YTD Totals Jan 1 - Dec 30 2020	YTD Totals Jan 1 - Dec 30 2019	Number Difference	% Change
Murder	0	0	1	1	1	0	0	74	93	74	19	25.7%
Rape	0	0	0	0	0	1	0	139	98	139	-41	-29.5%
Robbery	1	2	3	1	3	1	5	835	737	833	-96	-11.5%
Commercial	1	0	3	1	1	0	2	237	215	236	-21	-8.9%
Residential	0	0	0	0	0	0	0	19	32	19	13	68.4%
Citizen	0	2	0	0	2	1	3	579	490	578	-88	-15.2%
Carjacking	0	2	1	0	2	1	0	93	262	93	169	181.7%
Assault	2	3	3	2	3	4	2	1,033	1,131	1,032	99	9.6%
Weapon	0	2	1	1	2	2	2	411	544	411	133	32.4%
No Weapon	2	1	2	1	1	2	0	622	587	621	-34	-5.5%
VIOLENT	3	7	8	4	9	7	7	2,174	2,321	2,171	150	6.9%
Burglary	3	2	6	2	2	2	0	1,306	1,161	1,304	-143	-11.0%
Commercial	2	1	3	1	1	2	0	259	414	259	155	59.8%
Residential	1	1	3	1	1	0	0	820	514	818	-304	-37.2%
Other	0	0	0	0	0	0	0	227	233	227	6	2.6%
Larceny Theft	22	23	30	19	15	9	24	7,489	7,576	7,463	113	1.5%
Theft from Auto	13	12	18	14	10	3	11	4,581	4,981	4,562	419	9.2%
Other Theft	9	11	12	5	5	6	13	2,908	2,595	2,901	-306	-10.5%
Stolen Vehicle	8	10	7	5	7	9	6	2,196	2,480	2,187	293	13.4%
PROPERTY	33	35	43	26	24	20	30	10,991	11,217	10,954	263	2.4%
TOTAL	36	42	51	30	33	27	37	13,165	13,538	13,125	413	3.1%

Municipal Crime Report as of December 31, 2020

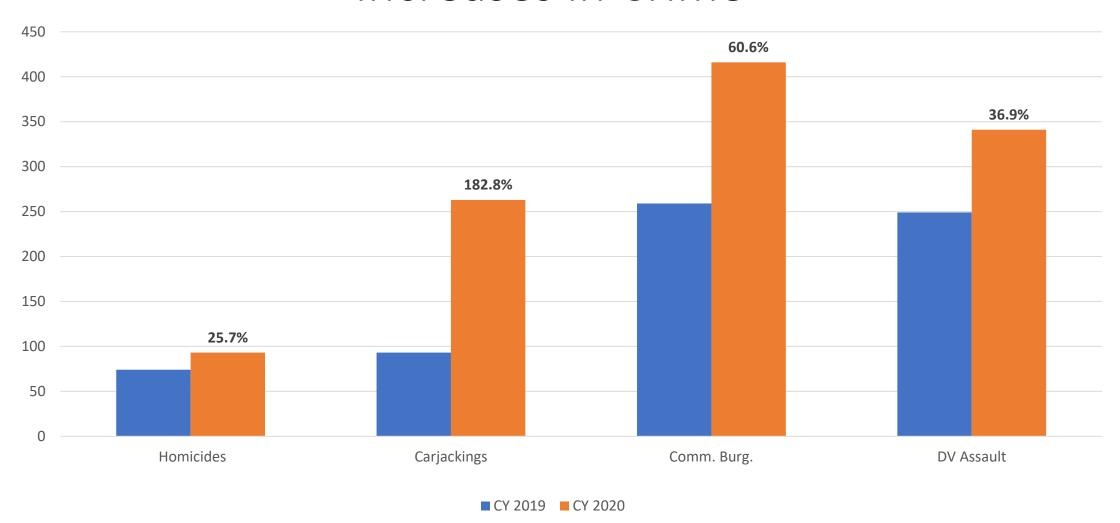
YTD 2020 Homicide Cases	2019 Totals	
Murder	92	73
Previous Year Murder	1	1
Manslaughter	4	0
Accidental	0	0
Justifiable Non-Police	2	2
Justifiable PGPD Police	0	0
Justifiable Non-PGPD Police	0	0
Total Homicides	99	76

Municipalities / Other Agencies						
Municipality	Homicide 2020	Homicide 2019				
Berwyn Heights	0	0				
Bladensburg	0	3				
Bowie	1	1				
Brentwood	0	0				
Capitol Heights	0	2				
Cheverly	0	0				
Colmar Manor	0	0				
Cottage City	0	0				
District Heights	1	0				
Edmonston	2	0				
Fairmount Heights	1	3				
Forest Heights	0	2				
Glenarden	1	1				
Greenbelt	0	0				
Hyattsville	1	4				
Landover Hills	0	1				
MNCPP	2	4				
Morningside	0	0				
Mount Rainier	0	1				
New Carrollton	1	0				
Riverdale Park	0	1				
Seat Pleasant	0	1				
University Park	0	0				
Upper Mariboro	0	0				
Totals	10	24				

Non Fatal Shootings					
District	YTD Totals Jan 1 - Dec 30 2020	YTD Totals Jan 1 - Dec 30 2019	Number Difference	% Change	2019
District I	44	31	13	41.9%	31
District II	23	17	6	35.3%	17
District III	36	27	9	33.3%	27
District IV	70	54	16	29.6%	54
District V	21	6	15	250.0%	6
District VI	14	7	7	100.0%	7
District VII	6	2	4	200.0%	2
District VIII	81	50	31	62.0%	51
National Harbor	1	0	0	NC	0
Total	296	194	102	52.6%	195

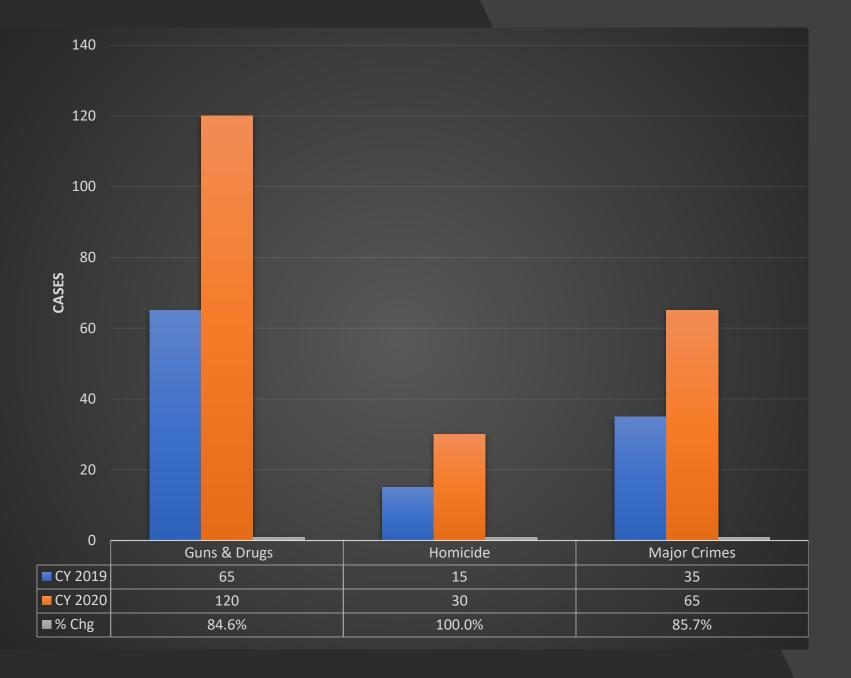
PRODUCTIVITY REPORT Based on Calls for Service for December 30, 2020						
District	Arrests Calls Cleared 7***	Traffic Stops Calls Cleared 376*-576*-776*	Field Interview's Calls Cleared 307*-507*-707*			
District I	3	26	5			
District II	0	6	4			
District III	1	18	2			
District IV	4	18	3			
District V	1	3	2			
District VI	0	8	2			
District VII	0	6	0			
District VIII	0	6	3			
National Harbor	0	1	0			
TOTAL	9	92	21			

Increases in Crime

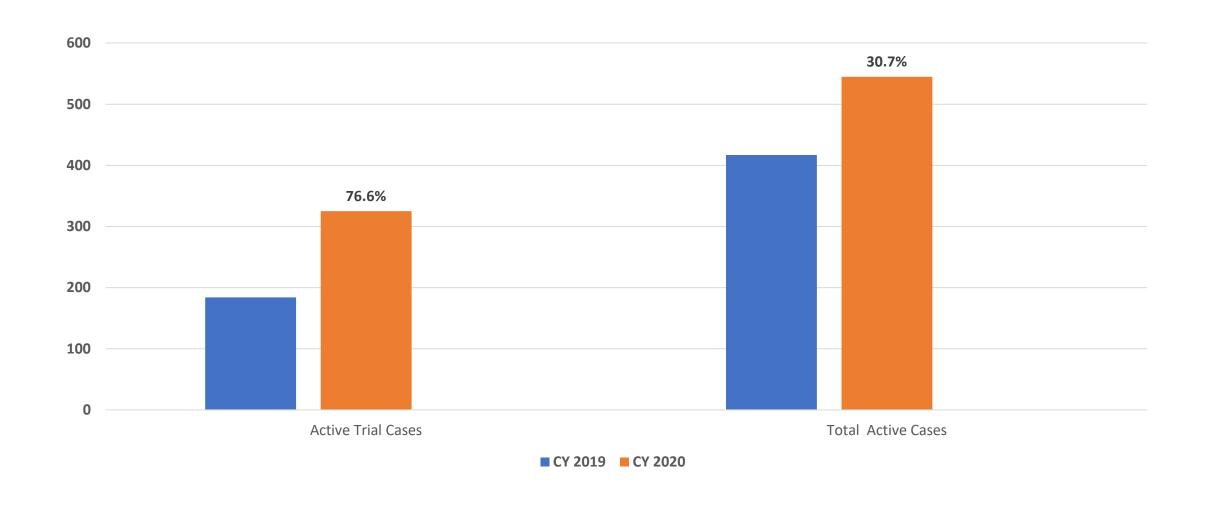


ASA Average Trial Caseload Comparison by Unit

(Figures do not include investigations and screenings)



SVFVU Total Cases as of December 2020





Circuit Court Backlog

- Currently there are approximately 1800 pending jury trials in Circuit Court.
- As caseloads increase, the Court will be under pressure to reduce the backlog as quickly as possible once jury trials resume. It is unlikely that continuances will be granted due to the Constitutional issues caused by the COVID-19 pandemic.
- The SAO is actively pursuing ways to resolve as many cases as possible. It is difficult to resolve cases via plea because many of the defendants are facing significant periods of incarceration and defense attorneys are reluctant to enter pleas without knowing that the State can produce witnesses at trial.
- While the Grand Jury was suspended from October to March over 400 criminal informations (CI) have been filed. Cases continue to accumulate.

Impact of Body Camera Roll Out

- The body camera deployment will create the need to expand the SAO digital discovery unit.
- In addition to the need for staff, the need for additional storage capabilities will be required. Even with the benefit of the Unified Digital Evidence (UDE), once the body camera footage is uploaded the footage will need to be reviewed, redacted, and stored for production to the defense counsel.
- Our Demonstrative Evidence Unit estimates that an hour of body camera footage requires approximately 1.7GB of space. Therefore 20,000 hours of footage will require 34,000 gigabytes or 34 TB terabytes of space.



FY 2022 SAO Requested Enhancements

Fund Five Previously Unfunded Positions

- Three of these positions are currently ASA positions
- Compensation: \$375,800
- Fringe: \$119,900
- Operating: \$15,000
- Total Cost \$510,700

Digital Discovery Unit

- Three ASA's
- Five Legal Assistants
- Compensation: \$475,000
- Fringe: \$151,500
- Operating: \$24,000
- Total Cost: \$650,500



THANK YOU FOR YOUR CONSIDERATION AND SUPPORT!